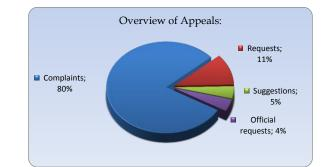
Semi-annual Report on Consumer Appeals

(01.01.2017 -30.06.2017)

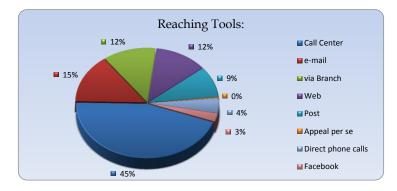
Overview of Appeals

2017									
	January	February	March	April	May	June	Total		
Complaints	85	67	81	70	96	117	516		
Requests	17	16	9	12	7	10	71		
Suggestions	5	8	7	1	3	4	28		
Official requests	5	7	5	7	4	0	28		
Total of month	<u>112</u>	<u>98</u>	<u>102</u>	<u>90</u>	<u>110</u>	<u>131</u>	<u>643</u>		



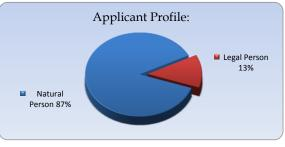
Reaching Tools

2017									
	January	February	March	April	May	June	Total		
Call Center	59	34	38	38	50	69	288		
e-mail	17	18	14	9	16	19	93		
via Branch	3	9	19	18	16	13	78		
Web	30	22	7	4	6	9	78		
Post	2	13	11	14	10	10	60		
Appeal per se	0	0	0	1	1	0	2		
Direct phone calls	0	0	11	4	6	7	28		
Facebook	1	2	2	2	5	4	16		
Total of month	112	<u>98</u>	102	<u>90</u>	<u>110</u>	<u>131</u>	643		

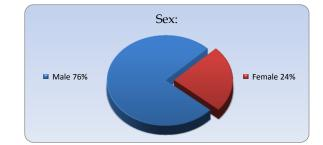


Applicant Profile

2017								
	January	February	March	April	May	June	Total	
Natural Person	111	98	93	69	85	105	561	
Legal Person	1	0	9	21	25	26	82	
Total of month	<u>112</u>	<u>98</u>	<u>102</u>	<u>90</u>	<u>110</u>	<u>131</u>	<u>643</u>	

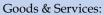


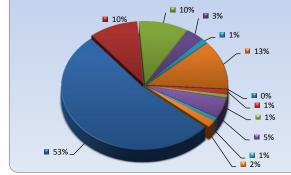
2017								
	January	February	March	April	May	June	Total	
Male	92	83	70	55	71	90	461	
Female	19	15	23	27	24	36	144	
Total of month	<u>111</u>	<u>98</u>	<u>93</u>	<u>82</u>	<u>95</u>	<u>126</u>	<u>605</u>	



Goods & Services

2017									
	January	February	March	April	May	June	Total		
Credit cards	63	60	52	45	58	62	340		
Bank account	1	3	12	16	19	12	63		
Consumer credit	18	5	16	9	9	6	63		
Online banking	5	9	2	3	2	2	23		
Exchange	3	2	0	0	1	2	8		
Debit cards	1	12	15	9	9	35	81		
Corporate Credit	0	0	0	0	0	0	0		
Urgent money transfers	3	0	1	0	2	2	8		
Bank deposits	2	1	0	1	1	0	5		
Others	11	3	4	6	6	4	34		
Car Loan	1	0	0	1	2	2	6		
Mortgage loan	4	3	0	0	1	4	12		
Total of month	112	<u>98</u>	102	<u>90</u>	<u>110</u>	<u>131</u>	643		





Credit cards
Bank account
Consumer credit
Online banking
Exchange
Debit cards
Corporate Credit
Urgent money transfers
Bank deposits
Others
Car Loan
Mortgage loan

Results

2017									
	January	February	March	April	May	June	Total		
Informing	83	77	69	69	64	65	427		
Granted (with indemnity)	9	5	8	4	22	9	57		
Granted (without indemnity)	3	3	24	12	15	17	74		
Total of month	<u>95</u>	<u>85</u>	<u>101</u>	<u>85</u>	<u>101</u>	<u>91</u>	<u>558</u>		

